

# **Product datasheet**

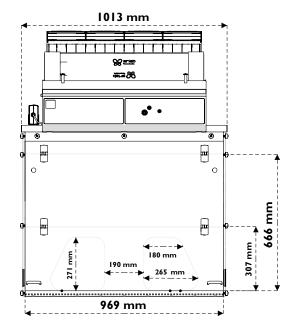
Captair 391 Smart

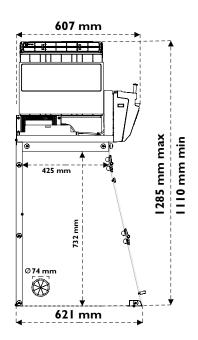
Ductless filtering fume hoods





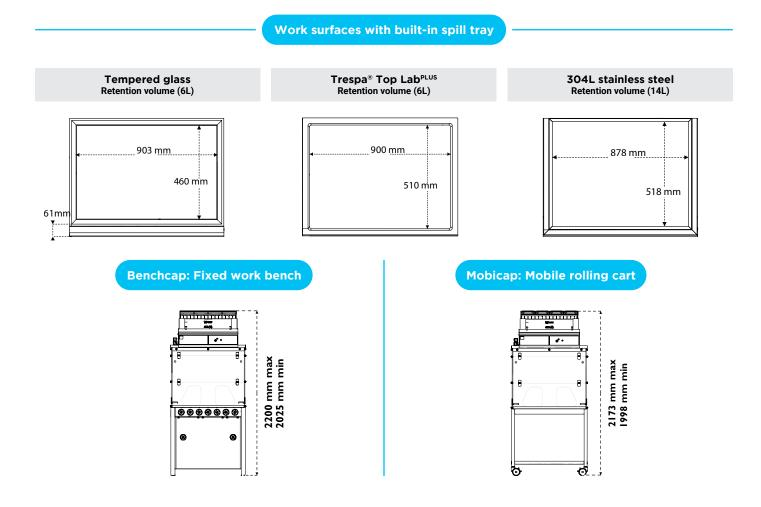






Heights according to the filtration column configuration		
Type 1C or 1P	1110mm	
Type 2C or 1P1C or 1C1P	1205mm	
Type 1P2C or 1P1C1P	1285mm	

Please add 150mm between the last filter and the ceiling to allow a good air recirculation and to replace filters easily.





# Captair 391 Smart Ductless filtering fume hoods

Above

Modular design of the filtration column allows to adapt to every protection needs.

	Products handled / Applications			
	Liquid chemicals handlings	Powders handlings	Liquid chemicals and powders handlings	Liquid chemicals handlings in clean room
Class 1 according to the NF X15-211 Class 2 according to the Standard	• <del>/</del>	N/A	• + (i)	2C1P
Class 2 according to the NF X15-211 standard	ب ۱c	2P		
AS: For organic vap	acid + organic vapours HEPA H14	te filtration for powders 4: 99.995% efficiency filtration of particles 7: 99.99995% efficiency filtration of partic	Automa	

AS BE+: Polyvalent for acid + organic vapours F: For formaldehyde vapours K: For ammonia vapours

Safety standards	AFNOR NF X15-211: 2009: France – BS 7989: England DIN 12 927: Germany – EN 1822: 1998 (HEPA H14 & ULPA U17 Filters) – EU Marking	
Air flow	220m³/h	
Air face velocity	0.4 to 0.6m/s - 79fpm to 118fpm	
Voltage/Frequency	110-230V/50-60Hz	
Power consumption	65W	
Sash opening	Oblong	
Structure	Corrosion resistant electro-galvanized steel coated with antiacid polymer	
Side and front panels	Chemical resistant acrylic	
Filtration module	Polypropylene	

#### **Features**

Communication interface	Simple communication by audible and light pulses: unit running time, air face velocity, automatic alarm to detect a filtration fault, ventilation settings, fan failure alarm	
Filtration technology	1 column that can be configured to handle liquids, powders, or both	
Carbon filtration for gases and vapours	Following filtration column configuration (see table above)	
Particulate filtration for powders	Following filtration column configuration (see table above)	
Monitoring	Real-time control of security settings	
Monitoring of ambient handling conditions	Temperature (T°) / Hygrometry (RH) sensors	
Internal lighting	LED lighting > 650lux	
Anemometer	Air face velocity alarm / Air face velocity indicator	
Chemical listing	List of 700+ approved chemicals compliant with AFNOR NF X15-211 filtration standards	
Ceiling lighting	ON/OFF light button	
Work surfaces	Tempered glass / Trespa® Top Lab <sup>PLUS</sup> / 304L stainless steel	

## Options

Molecode	Detection sensor: Type A, for acids / Type F, for formaldehyde / Type S, for solvents	
Benches	Mobile (Mobicap) or Fixed (Benchcap)	
Bench equipment	Bench equipment Technical gases outlets, water outlets, front control valves, sink, power sockets (Only compatible with Trespa® Top Lab <sup>PLUS</sup> worktop and fixed bench)	
Particulate pre-filter	Protects the main filter(s) from dust	
Transparent back panel	Clear acrylic panel for easy viewing	



# About ERLAB

The ERLAB Research and Development Laboratory

Since 1968, ERLAB has been a specialist, inventor and world leader in ductless, zero-emission filtering fume hoods for laboratories to provide total safety in chemical handling.

# **1** ERLAB filtration

We provide technologies to protect laboratory staff from inhaling chemicals. This is made possible thanks to our **Research and Development (R&D) department**, which has continuously improved our filtration technology for more than 50 years. That's why, in 2009, we invented the **ERLAB ABOVE** label for tried and tested filtration technology.

# The AFNOR NF X15-211: 2009 standard

ERLAB's filtration technology conforms to the **NF X15-211: 2009 standard**, the industry's most demanding standard for molecular filtration, developed by a committee of independent scientists and specialized manufacturers.

#### This text imposes performance criteria linked to:

- Filtration efficiency
- Containment efficiency
- Air face velocity
- Documentation: chemical listing

### 3 The ESP programme

A set of three services included with the purchase of each device designed to ensure your safety.

🔗 eValiQuest Risk analysis – Determination of protection needs – Determination of ergonomic needs

ValiPass

Certified installation – Total safety for handling

ValiGuard

Ongoing monitoring – Preventative and maintenance inspections – Device reconfiguration based on protection needs – Development of handling

## 4 Flex technology

The combination of molecular and particulate filtration technologies allows a single device to meet laboratories' protection needs. This innovation from ERLAB's R&D department offers unprecedented **flexibility, versatility and value.** A single device can be reconfigured over time and easily reassigned to other applications.

# 5 Smart technology

Smart technology is a **simple and innovative** means of communication that improves safety. This technology uses a light and sound signal to indicate the user's level of protection. The advantages of the technology are:

- 1 Light pulsation: Real-time communication via LED light pulses intuitively alerts the user to the device's operating status.
- 2 | Simplicity: One-touch activation.
- **3** Detection system: The exclusive detection system continuously monitors filtration performance.
- 4 Built-in monitoring: This service provides direct access to the status, settings and history of your device.

#### France

+33 (0) 2 32 09 55 80 | ventes@erlab.net

#### United States +1 800-964-4434 | captairs:

cl hirsales@erlab.com +80

China +86 (0) 512 5781 4085 | sales.china@erlab.cc

Spain +34 936 732 474 | export.south@erlab.net

Germany 0800 330 47 31 | export.north@erlab.net United Kingdom +44 (0) 1722 341 940 | export.ne Italy t +39 (0) 2 89 00 771 | export.south@erla

